
## How to Access and Claim CE on the ADCES24 CE/CME Evaluation Site

To make claiming your CE/CME credit easier, we created step-by-step instructions for attendees to access and navigate our CE evaluation site.

Follow the instructions below to complete your evaluations and claim your CE credit.

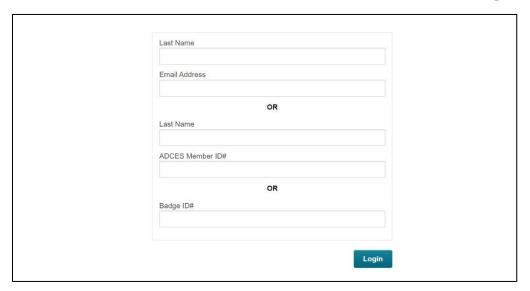
## 1. Visit the CE evaluation site by one of the following ways:

- The direct link: <u>ADCES24: Diabetes Care, Education and</u> Technology (mcievents.com)
- Access the evaluation site by clicking on the 'Claim your CE' icon in the conference mobile app.

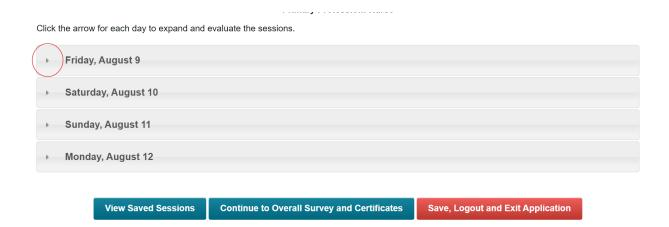


• Visitwww.adcesmeeting.org click this icon on the page to claim CE

2. This login screen will pop up. Login ONE of the following was. Note: The badge ID# is the confirmation number you received when registering.



3. Next you will see this page. Click on each day to evaluate sessions attended. Click the arrow to expand each day to see the sessions.



Click on the session code to evaluate each session you attended.



If a session has a check mark under the column titled 'Offered Live and On-Demand' that is just a reminder that the session was offered live as well as in the on-demand program.



If a session was offered 'live' in New Orleans and On-Demand, select how you initially viewed that session, whether it was in-person or later after the conference, On- Demand.

\* How did you initially view this session?

- O Live in New Orleans
- On-Demand

If you only purchased the on-demand conference and did not attend the live conference in New Orleans your main evaluation page will look like this. Click the arrow to expand and see all sessions offered on-demand.

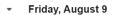
Click the arrow for each day to expand and evaluate the sessions.

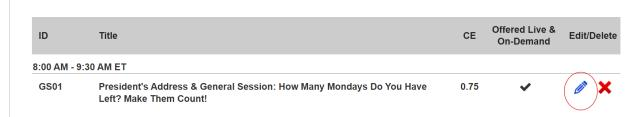
On-Demand Sessions

## On-Demand Sessions

ID	Title	CE	Edit/Delete
D03	Practice Cultural Humility in Diabetes Care and Education	0.75	
D04	Promote Safe Use of Diabetes Technology in the Hospital: The Value of the DCES	0.75	
D08A	Report Perceptions of Dietary Education in a Study of Women with a History of GDM	0.25	
D08B	Compare Inhaled Insulin Plus Insulin Degludec Versus Usual Care in Adults with T1D	0.25	
D08C	Learn Lessons about CGM Implementation in Primary Care: The PREPARE 4 CGM Study	0.25	
D09	Review the Landscape of Non-Statin Therapies & ASCVD Risk Reduction in PWD	0.75	
D14	Reduce Readmissions Through Inpatient Diabetes Self-Management Education and Support	0.75	
D15	Overcome Challenges with GLP-1 RA Therapy for the Treatment of T2D	0.75	
D20	Overcome Minority Mistrust in Health Care: Outcomes of Community-Based Education Programs	0.75	
D21	Understand How Disordered Eating Affects Diabetes: Using CGM as a Two-Way Teaching Tool	0.75	

You will always know that you have successfully evaluated a session when a blue pencil appears next to the session (to edit or delete if needed).





4. Once you have evaluated each session that you attended/watched, click "Continue to Overall Survey and Certificates." The overall survey must be completed before a certificate is generated.



5. Once the overall evaluation is saved, click "Save Changes and Continue." This screen will pop up which will allow you to choose to have your certificate(s) emailed, downloaded/printed or both.

